





CITISYSTEM

Collection of kitchen biowaste in City of Partizánske

Mgr. Lenka Beznáková, Friends of the Earth – SPZ, Slovakia

beznakova@priateliazeme.sk





City of Partizánske



Population of the city: 20 388

Number of households: 8 822

of this - family houses: 2 217

apartment houses: 6 605











Basic conditions for choosing a biowaste management system



- 1. Comfortable system for residents
- 2. High system efficiency
- 3. High purity of collected bio-waste
- 4. Self-sufficiency
- 5. Economic viability



What was the potential of biowaste in City of Partizánske?





- 86 kg kitchen biowaste/capita/year
- 130 kg garden biowaste/capita/year



81 kg kitchen biowaste/capita/year

Biowaste collection system in City of Partizánske







Support of home composting

290 L composter700 L composter800 L composter

+ Seasonal collection Yard





Door-to-door collection of kitchen biowaste

10 L basket and compostable bags

Home composting in numbers







Basic information:

The year of the start of the campaign	2014
Number of households	2 217
Number of composters distributed	2 011
Number of lectures about home composting	41
Number of trained inhabitants	2 112
Number of households visited	813

Results:

Decrease in the number of mixed waste in 7 years

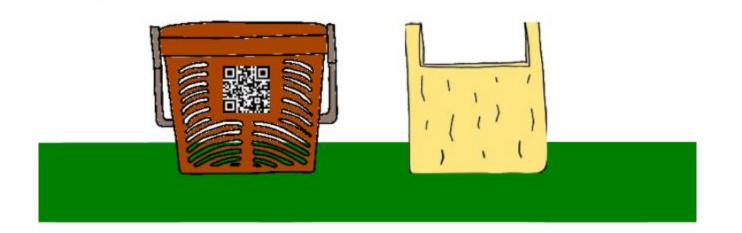
118 kg/capita in family house/year

Collection of kitchen biowaste in apartment houses

Tools of kitchen biowaste collection

Each household in the apartment houses received collection of kitchen biowaste for free:

- 10 L plastic basket with identification QR code
- 25 pc compostable bags with volume 10 L, (supply of bags for about 12 weeks; then further distribution)





Collection of kitchen biowaste in apartment houses

Distribution of tools



- 1. <u>Direct distribution</u> in front of the doors of apartment houses
- 2. <u>Distribution centres</u> places at each part

of the town with apartment houses

3. In Municipal Office of Partizánske (yearly – 5 days in week)

Collection of kitchen biowaste in apartment houses – direct distribution





Collection of kitchen biowaste in apartment houses – distribution centres






Collection of kitchen biowaste in apartment houses – registration during distribution



- Assignment of a unique QR code placed on the basket to a specific household
- 2. A household cannot take more than 1 basket
- No one who does not live in an apartment houses or does not live in Partizánske can get the basket
- 4. The QR code allows us to identify households that are participating in the collection and which are not





2 ways of kitchen biowaste collection



a) Apartment houses with a lift

1. ZBIERAJTE



2. ZAVIAŽTE



3. VYLOŽTE



b) Small apartment houses without a lift

1. ZBIERAJTE



2. ZAVIAŽTE



3. VYLOŽTE



Year-round collection twice a week


Monday and Friday


















SPZ






SPZ



















SPZ

Collection of kitchen biowaste in numbers in 2023







Basic information: started in 2021

Number of households 6 605

Number of baskets distributed 4 303 ks (65,2 %)

Average involvement in collection 2 075 hous. (48,2 %)

Number of collections made 104

Total number of baskets unloaded 213 679

Results:

Collected amount of kitchen 450,56 tons

biowaste

Collected amount of kitchen biowaste per connected household

Pollution of sorted kitchen

biowaste

49,52 kg/capita/year

0,07 %

Economics of kitchen biowaste collection in apartment buildings in 2022



Costs of collection and recovery	Sum in EUR	Savings and income	Sum in EUR
Collection and recovery	49 325 €	Savings for not landfilling mixed waste	30 456 €
"Runners" (collection service)	39 239 €	Reducing the frequency of mixed waste exports	79 500 €
Compostable bags	23 244 €	Contribution from the Environment Fund (national fund)	11 282 €
Registration system	1 440 €		
TOTAL in 2022	113 248 €/year	TOTAL in 2022	121 238 €/year
Conversion per 1 tonne	305 €/ton	Conversion per 1 tonne	326 €/ton

Economics of kitchen biowaste collection in apartment buildings in 2022



Costs of collection and recovery	Sum in EUR	Savings and income	Sum in EUR	
Collection and recovery	49 325 €	Savings for not landfilling mixed waste	30 456 €	
"Runners" (collection service)	39 239 €	Reducing the frequency of mixed waste exports	79 500 €	
Contribution from the Difference between savings/costs in 2022 7 990 EUR = 21 EUR/1 ton of kitchen biowaste				
Registration system TOTAL in 2022	113 248 €/year	TOTAL in 2022	121 238 €/year	
Conversion per 1 tonne	305 €/ton	Conversion per 1 tonne	326 €/ton	



"We do things in a way that makes sense for people, for the planet, for the future..."

Mgr. Lenka Beznáková 0902 131 202 beznakova@priateliazeme.sk Priatelia Zeme – SPZ / Friends of the Earth - SPZ 0903 772 323 spz@priateliazeme.sk

www.priateliazeme.sk/spz www.zerowastecities.sk www.stopspalovniam.sk www.nulaodpadu.sk www.kompost.sk





www.interregeurope.eu/CITISYSTEM